





## Lorenzo

Upholstery Range



The Lorenzo is a model based on clean cut contemporary lines with sleek chrome legs and stitching to the back seats for a tailored look. Available in a large range of configurations, including standard and pillow back options.



222 Victoria Street | Grimsby | DN31 1JB | 01472 353251



www.leesfurnishers.co.uk | enquiries@leesfurnishers.co.uk

## Pillow Back option also available Pieces available / Dimensions

## Proudly made in the UK, this particular model is made up of the following...

Back Cushions: High quality Fibre. Seat Cushions: Foam filled for superior comfort and support. .meof ditional sinuous zig-zag springs covered with foam. Back: Hand tensioned elastic webbing covered with foam. Arms: A modern chunky arm profile, upholstered with foam. key joints are securely glued, screwed and stapled. Frame: Seasonal Hardwood carefully selected from traceable and sustainable sources. All

Feet: Choice of Weathered Oak, Walnut, Chrome and Smoked Chrome.

Сhrome







tunleW

Weathered Oak

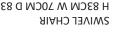






Smoked Chrome





H 83CM M 20CM D 83CM



A7O2 JJAM2

(Aldelieve osle 7HJ)

SMALL CHAISE UNIT RHF

mo202 G mo3e2 W mo38 H

**LARGE CORNER GROUP LHF** 

(AHF also available)

H 86CM W 160CM D 100CM

Pillow Back option 10cm higher.

FOOTSTOOL







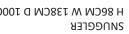


H 42CM W 94CM D 75CM



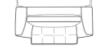
H 86CM W 138CM D 100CM

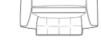




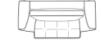
H 86CM W 103CM D 100CM SHAIR

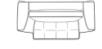






H 86CM W 230 D 100CM



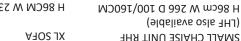


H 86CM W 195CM D 100CM

H 86cm W 310cm D 100/160cm

(Aldelieve osle 7HJ)

LARGE CHAISE SOFA RHF









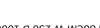
















H 86cm W 252cm D 205cm

SMALL CORNER GROUP LHF

(AHF also available)







**LARGE SOFA**